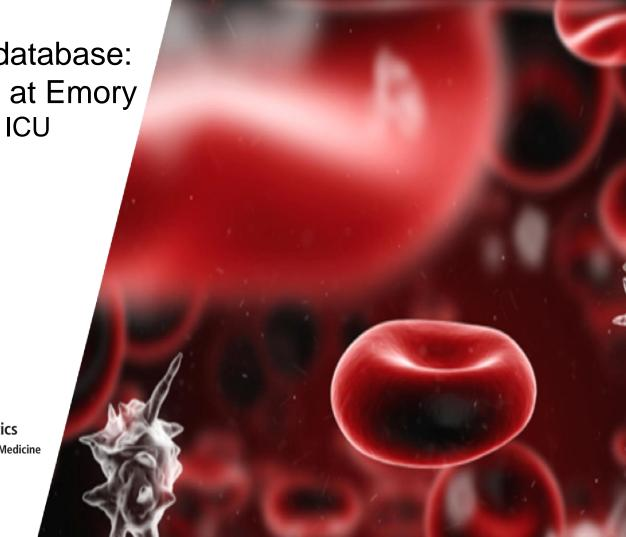
Leveraging the eICU database: Streaming Informatics at Emory Prediction of Sepsis in the ICU



Department of Biomedical Informatics Emory University School of Medicine



The team



Prof. Tim BuchmanDirector
Emory Critical Care Center



Gari Clifford, PhD
Interim Chair
Biomedical Informatics



Shamim Nemati, PhDAssistant Professor
Biomedical Informatics



Qiao Li, PhD
Research Scientist
Biomedical Informatics



Matt Stanley, MD Resident School of Medicine



Andre Holder, MD Assistant Professor School of Medicine



Veera Koppisetty
Web/DB Expert
Biomedical Informatics



Supreeth Prajwal
Deep Learning Expert
Georgia Tech



Vibhore Kumar, PhD Chief Executive Officer Unscrambl, Inc.

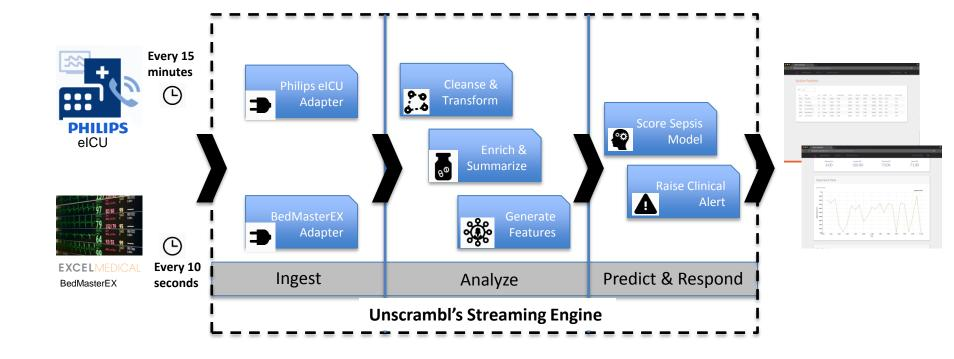


Benjamin Arar Data Scientist Unscrambl, Inc.

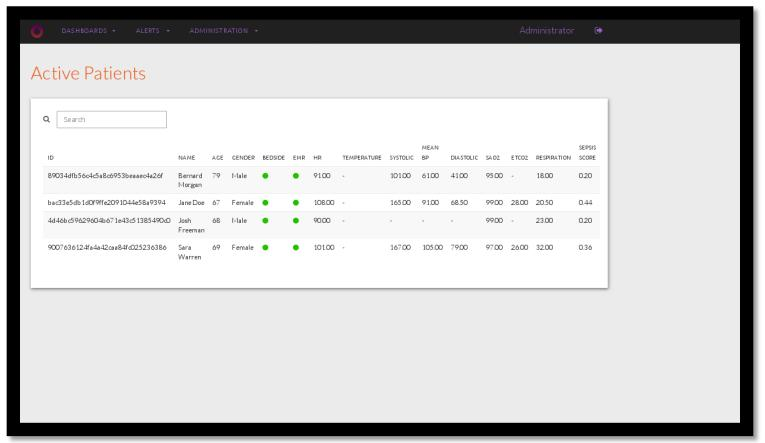




The data pipeline using Unscrambl Pulse

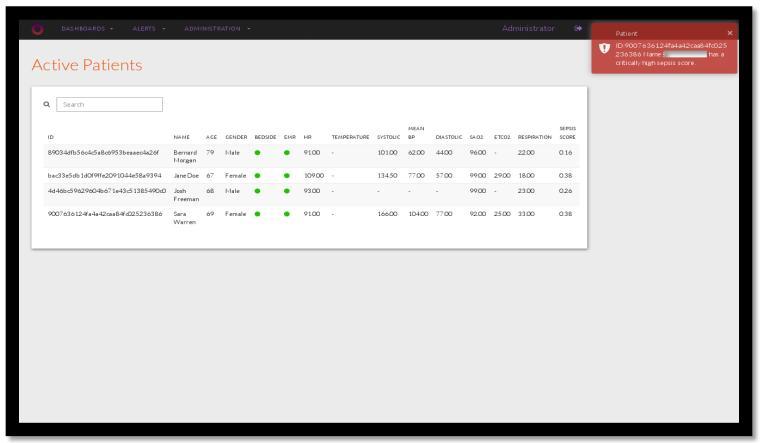


Presentation and notification at Emory



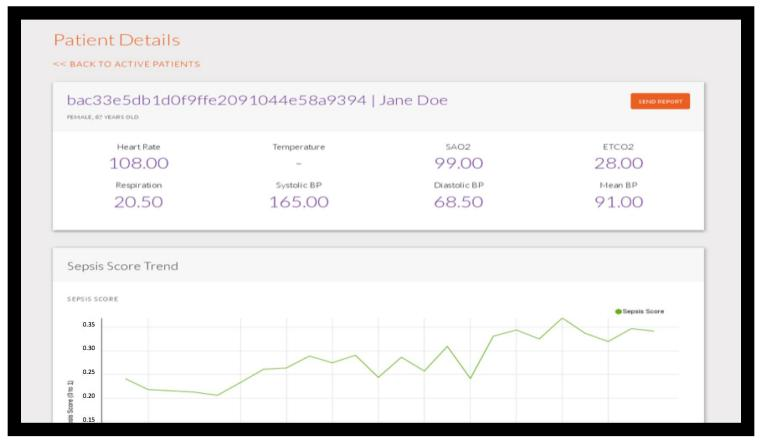
The dashboards show a list of active patients

Presentation and notification at Emory



The system show up alerts for patients whose sepsis score breaches a threshold. More complex triggers can be created.

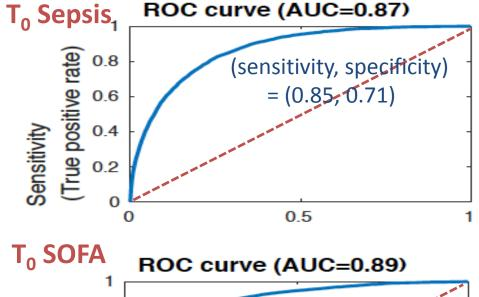
Presentation and notification at Emory

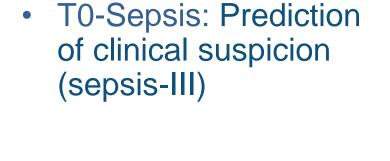


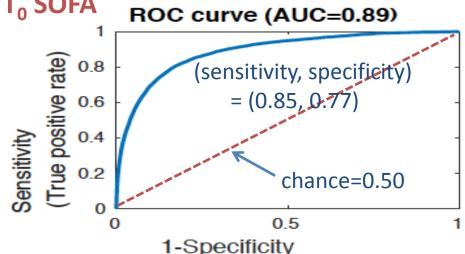
The patient details page show various vitals, sepsis score trend and other parameters. This could be emailed by clicking on the send report button.

Not a Blackbox: Interpretable Machine Learning for Early Prediction of Sepsis (Nemati et al. CCM, 2017)

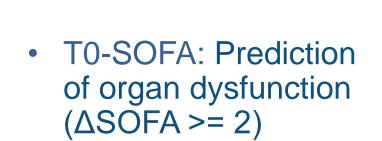






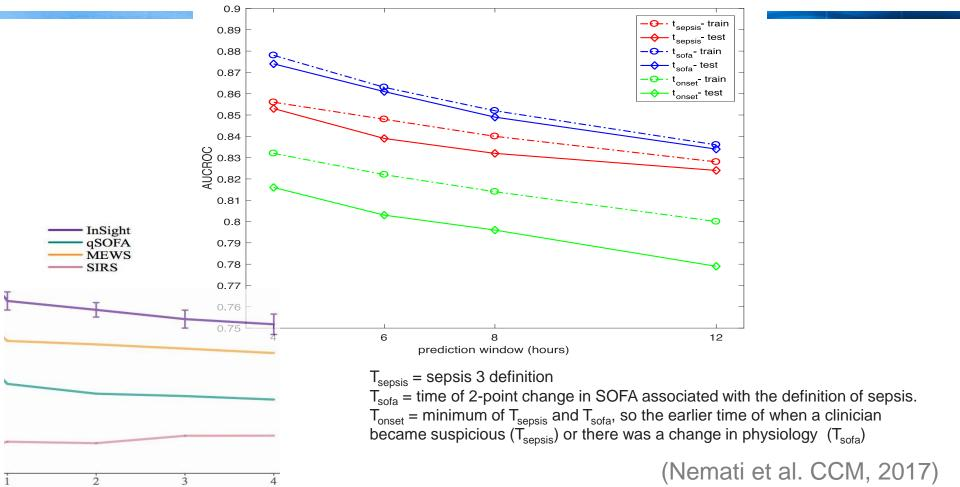


(False positive rate)

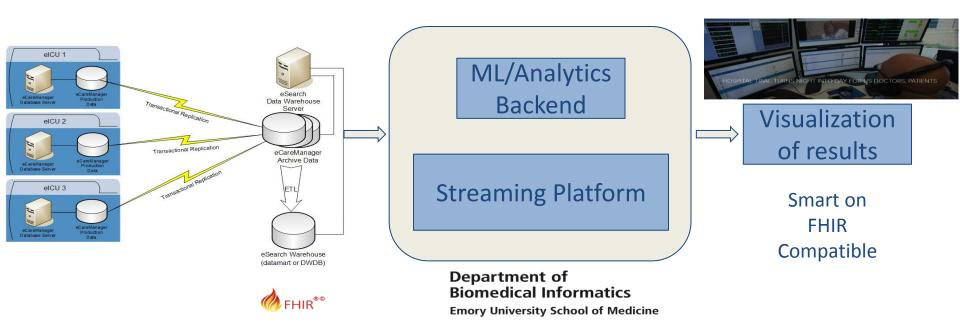


(Nemati et al. CCM, 2017)

How far in advance can we predict?



Emory's elCU-BMI Platform for Real-time Analytics

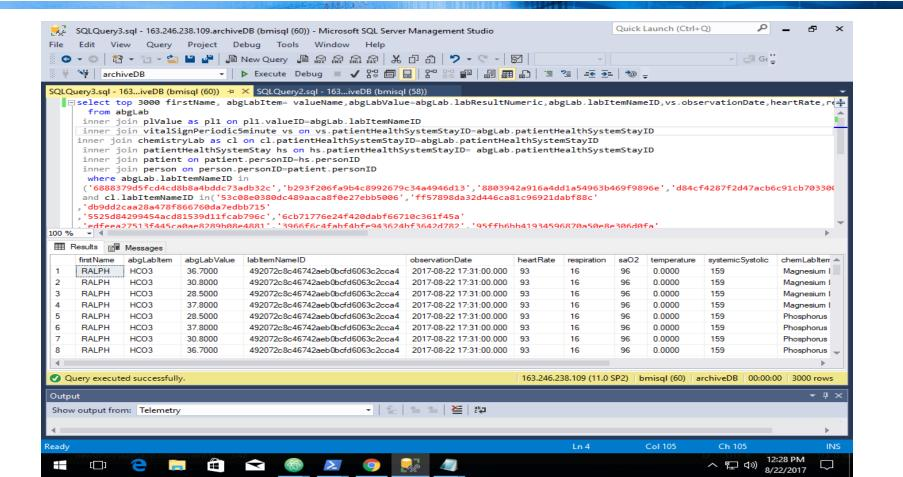


Road Map to Wider Implementation

- Retrospective Validation Studies
 - Emory Dataset (30K patients, 2 hospitals)
 - MIMIC III Database (~50K patients, Beth Israel Hospital)
 - Emory elCU Dataset (20K patients, 5 hospitals)
- Prospective Validation
 - Real-time implementation
- Clinical Trials
 - Stepped wedge trial design
 - Multi-center -> Clinical Evidence
- Impacting the standard of care
 - Surviving sepsis guidelines



Complex queries pulls data from the eICU ArchiveDB in real-time



Complex queries pulls data from the eICU ArchiveDB in real-time

```
RALPH, HCO3, 30.8000, 492072c8c46742aeb0bcfd6063c2cca4, 2017-08-22 17:31:00.000, 93, 16, 96, 0.0000, 159, Phosphorus Level, 3.6000, d1dcb
RALPH, HCO3, 36.7000, 492072c8c46742aeb0bcfd6063c2cca4, 2017-08-22 17:31:00.000, 93, 16, 96, 0.0000, 159, Phosphorus Level, 3.6000, d1dcb
RALPH, HCO3, 36.7000, 492072c8c46742aeb0bcfd6063c2cca4, 2017-08-22 17:31:00.000, 93, 16, 96, 0.0000, 159, Magnesium Level (mg/dl), 1.700
RALPH, HCO3, 30.8000, 492072c8c46742aeb0bcfd6063c2cca4, 2017-08-22 17:31:00.000, 93, 16, 96, 0.0000, 159, Magnesium Level (mg/dl), 1.700
RALPH, HCO3, 28.5000, 492072c8c46742aeb0bcfd6063c2cca4, 2017-08-22 17:31:00.000, 93, 16, 96, 0.0000, 159, Magnesium Level (mg/dl), 1.700
RALPH, HCO3, 37.8000, 492072c8c46742aeb0bcfd6063c2cca4, 2017-08-22 17:31:00.000, 93, 16, 96, 0.0000, 159, Magnesium Level (mg/dl), 1.700
LYNDA, HCO3, 19.3000, 492072c8c46742aeb0bcfd6063c2cca4, 2017-08-22 17:32:00.000, 140, 20, 94, 0.0000, 0, Potassium, 4.9000, 3966f6c4fabf4
LYNDA, FiO2, 30.0000, 6888379d5fcd4cd8b8a4bddc73adb32c, 2017-08-22 17:32:00.000, 140, 20, 94, 0.0000, 0, Potassium, 4.9000, 3966f6c4fabf4
LYNDA,paCO2,43.0000,8803942a916a4dd1a54963b469f9896e,2017-08-22 17:32:00.000,140,20,94,0.0000,0,Potassium,4.9000,3966f6c4fabf
LYNDA,pH,7.2800,b293f206fa9b4c8992679c34a4946d13,2017-08-22 17:32:00.000,140,20,94,0.0000,0,Potassium,4.9000,3966f6c4fabf4bfe
LYNDA,O2 Sat (%),93.7000,d84cf4287f2d47acb6c91cb703300e08,2017-08-22 17:32:00.000,140,20,94,0.0000,0,Potassium,4.9000,3966f6c
LYNDA,02 Sat (%),93.7000,d84cf4287f2d47acb6c91cb703300e08,2017-08-22 17:32:00.000,140,20,94,0.0000,0,Creatinine,6.2000,53c08e
LYNDA,pH,7.2800,b293f206fa9b4c8992679c34a4946d13,2017-08-22 17:32:00.000,140,20,94,0.0000,0,Creatinine,6.2000,53c08e0380dc489
LYNDA,paCO2,43.0000,8803942a916a4dd1a54963b469f9896e,2017-08-22 17:32:00.000,140,20,94,0.0000,0,Creatinine,6.2000,53c08e0380d
LYNDA, FiO2, 30.0000, 6888379d5fcd4cd8b8a4bddc73adb32c, 2017-08-22 17:32:00.000, 140, 20, 94, 0.0000, 0, Creatinine, 6.2000, 53c08e0380dc
LYNDA, HCO3, 19.3000, 492072c8c46742aeb0bcfd6063c2cca4, 2017-08-22 17:32:00.000, 140, 20, 94, 0.0000, 0, Creatinine, 6.2000, 53c08e0380dc
LYNDA, HCO3, 19.3000, 492072c8c46742aeb0bcfd6063c2cca4, 2017-08-22 17:32:00.000, 140, 20, 94, 0.0000, 0, Calcium, 7.6000, a702bb3f92b8445
LYNDA,paCO2,43.0000,8803942a916a4dd1a54963b469f9896e,2017-08-22 17:32:00.000,140,20,94,0.0000,0,Calcium,7.6000,a702bb3f92b844
LYNDA, FiO2, 30.0000, 6888379d5fcd4cd8b8a4bddc73adb32c, 2017-08-22 17:32:00.000, 140, 20, 94, 0.0000, 0, Calcium, 7.6000, a702bb3f92b8445
LYNDA,pH,7.2800,b293f206fa9b4c8992679c34a4946d13,2017-08-22 17:32:00.000,140,20,94,0.0000,0,Calcium,7.6000,a702bb3f92b84453a1
LYNDA, 02 Sat (%), 93.7000, d84cf4287f2d47acb6c91cb703300e08, 2017-08-22 17:32:00.000, 140, 20, 94, 0.0000, 0, Calcium, 7.6000, a702bb3f9
LYNDA,O2 Sat (%),93.7000,d84cf4287f2d47acb6c91cb703300e08,2017-08-22 17:32:00.000,140,20,94,0.0000,0,Glucose,149.0000,db9dd2c
LYNDA,pH,7.2800,b293f206fa9b4c8992679c34a4946d13,2017-08-22 17:32:00.000,140,20,94,0.0000,0,Glucose,149.0000,db9dd2caa28a478f
LYNDA, FiO2, 30.0000, 6888379d5fcd4cd8b8a4bddc73adb32c, 2017-08-22 17:32:00.000, 140, 20, 94, 0.0000, 0, Glucose, 149.0000, db9dd2caa28a4
```

Unscrambl Platforms Unscrambles this data in real-time!